

How to Add a Question to the Workbench

1. LOGIN IN TO ADMIN.LAWATLAS.ORG/LOGIN



2. FIND YOUR DATASET ON THE LIST AND CLICK "EDIT DATASET"

Welcome to the Workbench

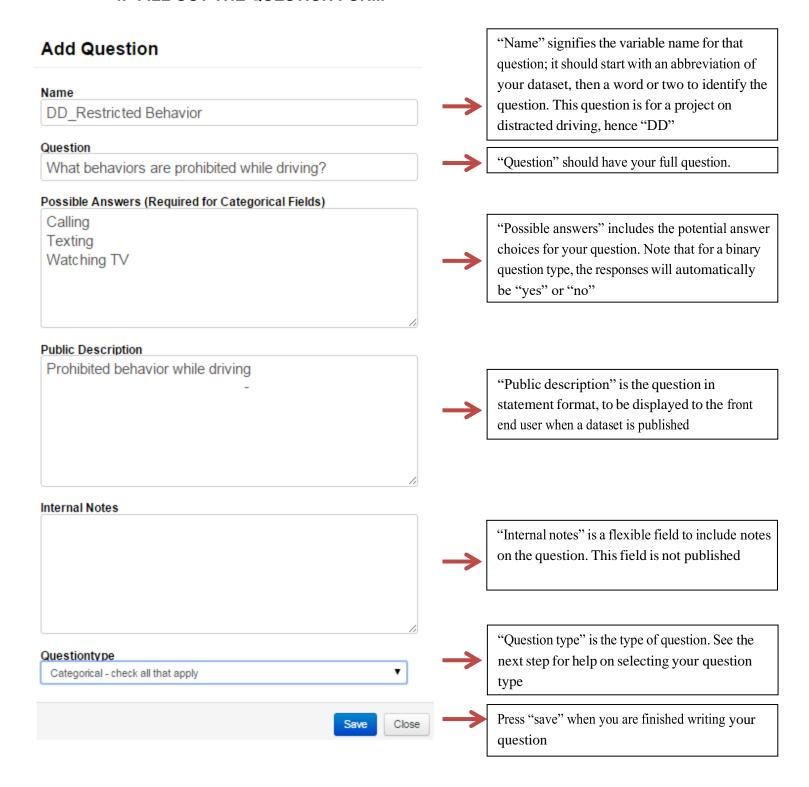


3. CLICK "ADD QUESTION"

Demo dataset

Created Thursday, December 17, 2015
This is a demo
● Dataset Actions ▼
Questions
There are no questions for this dataset.
Add Question

4. FILL OUT THE QUESTION FORM



5. CHOOSE YOUR QUESTION TYPE

Below is an explanation of the most popular question types:

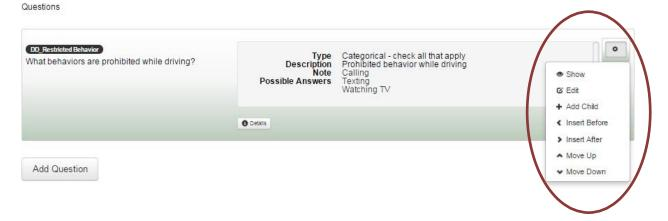
- **Text field** allows text entry for the response
- Binary-mutually exclusive is for a yes or no question
- Categorical-mutually exclusive is for a question with two or more answer choices, where you would only select one of the answers
 - Example: What is the penalty?
 - **\$100, \$200, or \$300**
- Categorical-check all that apply is for a question with two or more answer choices, where you would be able to select multiple answers
 - o **Example:** What behaviors are prohibited while driving?
 - Calling, Texting or Watching TV

6. LAYER YOUR QUESTIONS

Your question can be in one of three layers. A parent question is the first layer, and is the default later. When a parent question is answered affirmatively, child and grandchild questions (the second and third layers) allow for queries which provide more details on the parent question.

For example, a parent question could be, "Is there a law regulating distracted driving in this jurisdiction?" If the coder answers yes to this question, a child question would be, "What behaviors are prohibited while driving?" The parent question is typically broader, while the child question asks for more detail.

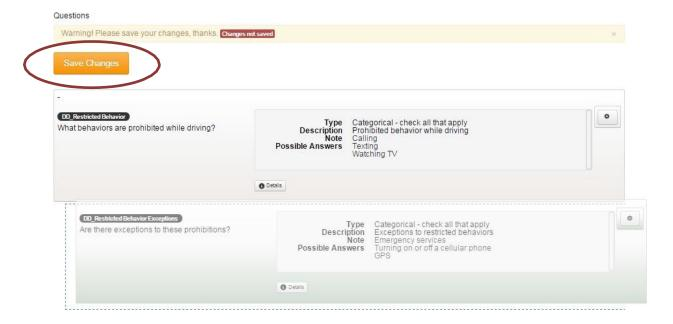
To add a child question, click on the gear on the right side of the questions, and click "Add Child"



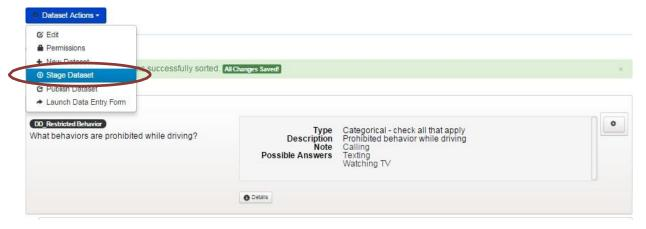
You can change a question's layer be left clicking the question box and dragging it to the right or the left. When you change a question's order, click "Save Changes" near the top of the screen.



Center for Public Health Law Research



7. TO UPDATE A DATASET WITH YOUR NEW QUESTIONS, CLICK ON "DATASET ACTIONS" AT THE TOP OF THE SCREEN, AND CLICK "STAGE DATASET"



8. YOU ARE NOW READY TO CODE YOUR QUESTIONS!